

SPECIALISTS IN LIQUID LEVEL SENSORS AND ELECTRONIC CONTROLLERS



LIQUID LEVEL SENSORS ELECTRO-OPTIC SYSTEMS OPTICAL LEVEL SWITCHES

State of the Art in Liquid Level Sensors

Teklab is a dynamic company that, with more than 25 years of experience in electronics development, can today offer a wide range of Infra-Red liquid level switches in order to meet the growing market demand. From many years Teklab exports Italian made products to different customers in many countries all over the world.



Teklab is an ISO 9001:2008 certified Company





Specialists in Liquid Level Sensors and Electronic Controllers

Teklab has a wide range of liquid level sensors based on digital technology.

All the liquid level sensors are low cost, high technology products and have undergone stringent quality control tests. They are programmable by microcontroller and their body material is compatible with most common chemical agents, food, beverage, oils and fuel.

These electro-optic liquid level sensors are designed to match the specific needs of demanding customers in every field. Typical applications for our sensors include refrigeration and air conditioning systems, medical, food & beverage, pharmaceutical, petrochemicals, heavy duty automobiles, hydraulic reservoirs, machine tools, home appliances, vending machines etc.

Apart from traditional sensors based on pressure, floatation, conductivity etc, Teklab offers a wide range of IR liquid level sensors based on infra red emission technology. These liquid

level sensors have the advantages of small size, reliability, no moving parts, long life, efficacy and economy.

These tiny units are ideal for point level sensing applications where dependability and economy are important. The liquid level sensors are suitable for high, intermediate as well as low level detection. They are easy to install and can be tank top, side or bottom fitted. Being solid state switching they are rugged and highly dependable over the entire life of the sensor, having no moving parts.

The IR liquid level sensors are impervious to the hardness or the conductivity of liquid. Hence they can be used anywhere in the world under any environment as it is without requiring any special fine tuning. The output switching can be delayed programmatically in these liquid level sensors depending on application.

You are in safe hands with Teklab!



INDEX

Oil Level Regulators / Adapters

0

Innovative Communication Technology page page page page page page page page	
TK4 @46 bar with integrated connectivity capabilities	pag. 10
TK3+ @46 bar	pag. 12
TK4 @80 bar with integrated connectivity capabilities	pag. 14
TK3+ @80 bar	pag. 16
TK4 @120 bar with integrated connectivity capabilities	pag. 18
TK3+ @120 bar	pag. 20
Adapters Addendum	pag. 22

Level Switches

Level Control Unit TK1+	pag. 26
Optical Level Control Unit LC-XT / LC-XP	pag. 28
Optical Level Control Unit LC-CS with integrated connectivity capabilities	pag. 30
Optical Level Control Unit LC-PS	pag. 32
Optical Level Control Unit ROTALOCK RLK02	pag. 34

Sensors

K25 Level Switch for High Pressure environments with 4÷20 mA analog temperature outputpag. 38Ex Electro-Optic Level Switch for explosive environmentspag. 40K11 Level Switchpag. 42





OIL LEVEL REGULATORS



Innovative Communication Technology









Main Features

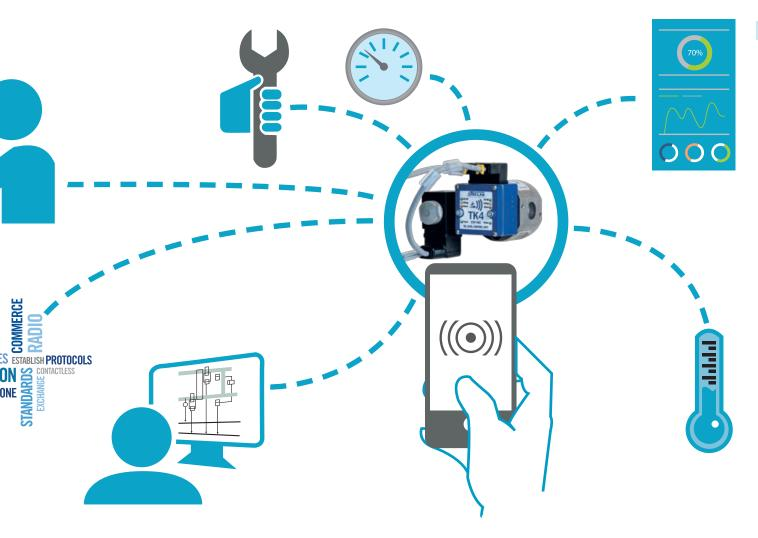
TK4 combines the established reliability and ease of installation of TK3 and TK3+ with **revolutionary connectivity capabilities** which opens new and interesting usage scenarios for the product.

TK4 in fact integrates a **wireless near field communication protocol** that allows users to interact with the oil level regulator to expand product's features.

The communication technology adopted is:

- Extremely easy-to-use: data accessible without disassembling enclosures and connecting cables.
- **Powered / not powered operating:** several information accessible also when the electronics is not powered (useful for quick and easy in-house customization).

- **Highly compact and cost effective:** the product keeps its very compact design and there is no need for expensive devices.
- **Highly safe:** password protected point to point single link with limited range of operation to avoid unwanted changes from unauthorized personnel.
- **Really Flexible:** possibility of modifying functioning parameters and verify working conditions (also in real time) to optimize system's operation.
- Open for the future: Teklab is continuously in contact with customers for adding features to the product.



Typical applications are:

- verification of product operation status and system operating conditions during normal maintenance operations.
- functioning timings customization.
- alarm timings customization.

Note. Customizations possible both "off line" (factory setting before shipping and installation) and "on line" (on the field system adjustment / optimization).




Ordering Codes

PRODUCT	CODE
ADVANCED INTERFAC	TK4-PRG-ADV
NANO INTERFACE	TK4-PRG-NANO



TK4 @46 bar Oil Level Regulator with integrated connectivity capabilities



Some advantages of this solution:

- Extremely compact dimensions
- Left/Right mounting possibility with the same TK4
- Reduction of the number of junctions in the circuit with less possibility of having leakages
- Usage of less components (simplified circuit and easier warehouse management)
- Simplified Installation (cost savings in terms of installation time)
- Revolutionary connectivity capabilities.

Main Features

- High reliability ensured by absence of mechanical moving parts.
- Sight glass and electronic LEDs can be checked on the same side where is more comfortable to do inspections.
- Well consolidated steel with fused glass technology with absence of seals ensures **no leakage** and **good chemical compatibility**.
- Direct sight glass replacement (3/4/6 holes flange connection).
- 24 VAC / 230 VAC power supply options.

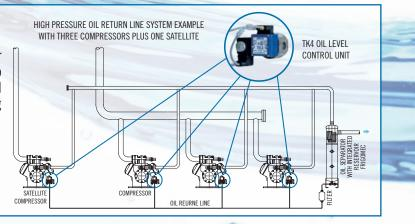
Application Description

The TK4 is designed to control the oil level in the compressor crankcase in order to avoid the compressor to run without oil and so improve its lifetime. TK4 monitors the oil level with the embedded electro-optic sensor and comprises a solenoid valve for oil filling and a relay output contact to give an alarm.



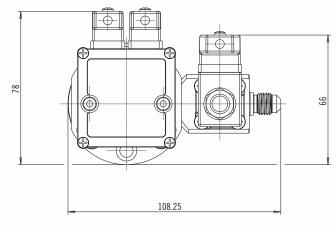


- Easy maintenance of the coil of the valve and of the Electro-Optic sensor that can be easily replaced without emptying or depressurizing the plant.
- 230 VAC /2A alarm relay output suitable for **direct connection in the security chain** of the system.
- Adapters suitable for various types of compressors.
- Unit conform to directives 2014/30/UE and 2014/35/UE.



SUPPLY VOLTAGE	24 VAC \pm 10% or 230 VAC \pm 10% depending on model
SUPPLY CURRENT	Each TK4 requires 20VA (depending on the solenoid valve)
ELECTRICAL Connection	9.4mm Industry Standard Connectors / EN175301-803 Connector or spare wires
OUTPUT SIGNAL	Contact free relay output NO and NC
RELAY OUTPUTS	Up to 230VAC @2A
HOUSING MATERIAL	Nickel plated steel + fused glass PA glass fibre reinforced
ENCLOSURE PROTECTION CLASS	IP 65
MEDIA TEMPERATURE	-40°C÷+85°C
AMBIENT TEMPERATURE	-40°C÷+60°C
MAX WORKING PRESSURE	46 bar (higher pressure limits available on different TK4 models)
MOPD	26 bar (higher pressure limits available on different TK4 models)
OIL RETURN LINE	7/16 – 20 UNF male
CABLE TYPE	PVC cable CEI 20-22. Working temp.: -20 \div +70 °C (fixed laying)

Mechanical Dimensions (connectors version)



$$L = 110.3$$

 $L1 = 37$

Note. - Quotes in mm -. L and L1 can vary depending on the adapter (see Adapters Addendum)

Ordering Codes

0.*

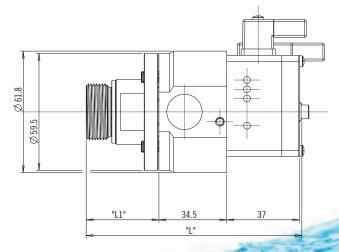
ELECTRICAL Connection Power Supply	CABLE GLANDS 1 m	CONNECTORS 3 m	CONNECTORS 6 m
24 V	TK4-A20AB11-01	TK4-A20AC13-01	TK4-A20AC16-01
230 V	TK4-A20BB11-01	TK4-A20BC13-01	TK4-A20BC16-01

Program interfaces available. See pag. 8 for details. Suggested ordering codes include oil strainer element. Adapters must be ordered separately (see page 22-23 for details).

0

0

O





0

TK3+ (a)46 bar Oil Level Regulator



Some advantages of this solution:

- Extremely compact dimensions
- Left/Right mounting possibility with the same TK3+
- Reduction of the number of junctions in the circuit with less possibility of having leakages
- Usage of less components (simplified circuit and easier warehouse management)
- Simplified Installation (cost savings in terms of installation time).

Main Features

- High reliability ensured by absence of mechanical moving parts.
- Sight glass and electronic LEDs can be checked on the same side where is more comfortable to do inspections.
- Well consolidated steel with fused glass technology with absence of seals ensures no leakage and good chemical compatibility.
- Direct sight glass replacement (3/4/6 holes flange connection).
- 24 VAC / 230 VAC power supply options.

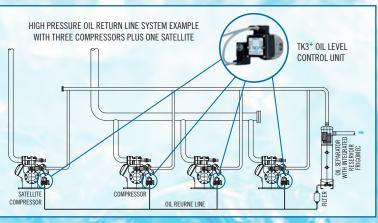
Application Description

The TK3⁺ is designed to control the oil level in the compressor crankcase in order to avoid the compressor to run without oil and so improve its lifetime. TK3⁺ monitors the oil level with the embedded electro-optic sensor and comprises a solenoid valve for oil filling and a relay output contact to give an alarm.



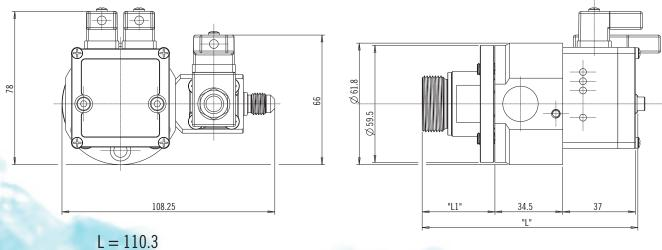


- Easy maintenance of the coil of the valve and of the Electro-Optic sensor that can be easily replaced without emptying or depressurizing the plant.
- 230 VAC /2A alarm relay output suitable for direct connection in the security chain of the system.
- Adapters suitable for various types of compressors.
- Unit conform to directives 2014/30/UE and 2014/35/UE.



SUPPLY VOLTAGE	24 VAC \pm 10% or 230 VAC \pm 10% depending on model
SUPPLY CURRENT	Each TK3 ⁺ requires 20VA (depending on the solenoid valve)
ELECTRICAL Connection	9.4mm Industry Standard Connectors / EN175301-803 Connector or spare wires
OUTPUT SIGNAL	Contact free relay output NO and NC
RELAY OUTPUTS	Up to 230VAC @2A
HOUSING MATERIAL	Nickel plated steel + fused glass PA glass fibre reinforced
ENCLOSURE PROTECTION CLASS	IP 65
MEDIA TEMPERATURE	-40°C÷+85°C
AMBIENT TEMPERATURE	-40°C÷+60°C
MAX WORKING PRESSURE	46 bar (higher pressure limits available on different TK3+ models)
MOPD	26 bar (higher pressure limits available on different TK3+ models)
OIL RETURN LINE	7/16 – 20 UNF male
CABLE TYPE	PVC cable CEI 20-22. Working temp.: -20 \div +70 °C (fixed laying)

Mechanical Dimensions (connectors version)



L = 110.3L1 = 37

Note. - Quotes in mm -. L and L1 can vary depending on the adapter (see Adapters Addendum)

Ordering Codes

ELECTRICAL Connection Power Supply	CABLE GLANDS 1 m	CONNECTORS 3 m	CONNECTORS 6 m
24 V	TK3P-A20AB11-01	TK3P-A20AC13-01	TK3P-A20AC16-01
230 V	TK3P-A20BB11-01	TK3P-A20BC13-01	TK3P-A20BC16-01

Suggested ordering codes include oil strainer element. Adapters must be ordered separately (see page 22-23 for details).



IN TK4 (0) 80 bar (UTABLE FOR CO. SYSTEMS OIL Level Regulator with integrated connectivity capabilities



TWO MOUNTING POSSIBILITIES WITH THE SAME PRODUCT (LEFT/RIGHT)

Some advantages of this solution:

- Extremely compact dimensions
- Left/Right mounting possibility with the same TK4
- Reduction of the number of junctions in the circuit with less possibility of having leakages
- Usage of less components (simplified circuit and easier warehouse management)
- Simplified Installation (cost savings in terms of installation time)
- Revolutionary connectivity capabilities.

Main Features

- High reliability ensured by absence of mechanical moving parts.
- Sight glass and electronic LEDs can be checked on the same side where is more comfortable to do inspections.
- Well consolidated steel with fused glass technology with absence of seals ensures no leakage and good chemical compatibility.
- Direct sight glass replacement (3/4/6 holes flange connection).
- 24 VAC / 230 VAC power supply options.

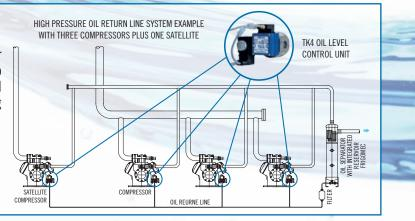
Application Description

The TK4 is designed to control the oil level in the compressor crankcase in order to avoid the compressor to run without oil and so improve its lifetime. TK4 monitors the oil level with the embedded electro-optic sensor and comprises a solenoid valve for oil filling and a relay output contact to give an alarm.



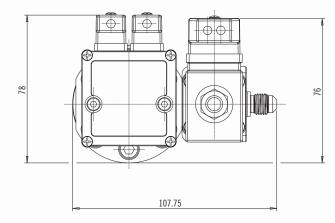


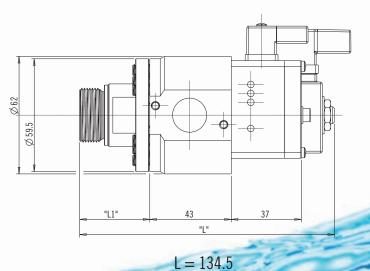
- Easy maintenance of the coil of the valve and of the Electro-Optic sensor that can be easily replaced without emptying or depressurizing the plant.
- 230 VAC /2A alarm relay output suitable for direct connection in the security chain of the system.
- Adapters suitable for various types of compressors.
- Unit conform to directives 2014/30/UE and 2014/35/UE.



SUPPLY VOLTAGE	24 VAC \pm 10% or 230 VAC \pm 10% depending on model
SUPPLY CURRENT	Each TK4 requires 30VA (depending on the solenoid valve)
ELECTRICAL Connection	9.4mm Industry Standard Connectors / EN175301-803 Connector or spare wires
OUTPUT SIGNAL	Contact free relay output NO and NC
RELAY OUTPUTS	Up to 230VAC @2A
HOUSING MATERIAL	Nickel plated steel + fused glass PA glass fibre reinforced
ENCLOSURE PROTECTION CLASS	IP 65
MEDIA TEMPERATURE	-40°C÷+85°C
AMBIENT TEMPERATURE	-40°C÷+60°C
MAX WORKING PRESSURE	80 bar (higher pressure limits available on different TK4 models)
MOPD	60 bar (higher pressure limits available on different TK4 models)
OIL RETURN LINE	7/16 – 20 UNF male
CABLE TYPE	PVC cable CEI 20-22. Working temp.: -20 \div +70 °C (fixed laying)

Mechanical Dimensions (connectors version)





L1 = 37

QUID

O

I F

0

105

SENSORS

0

ΕL

Note. - Quotes in mm -. L and L1 can vary depending on the adapter (see Adapters Addendum)

Ordering Codes

0.00

ELECTRICAL Connection Power Supply	CABLE GLANDS 1 m	CONNECTORS 3 m	CONNECTORS 6 m
24 V	TK4-C30AA11-02	TK4-C30AC13-02	TK4-C30AC16-02
230 V	TK4-C30BA11-02	TK4-C30BC13-02	TK4-C30BC16-02

Program interfaces available. See pag. 8 for details. Suggested ordering codes include oil strainer element. Adapters must be ordered separately (see page 22-23 for details).

0



• **TK3+ (080 bar** Oil Level Regulator



Some advantages of this solution:

- Extremely compact dimensions
- Left/Right mounting possibility with the same TK3+
- Reduction of the number of junctions in the circuit with less possibility of having leakages
- Usage of less components (simplified circuit and easier warehouse management)
- Simplified Installation (cost savings in terms of installation time).

Main Features

- High reliability ensured by absence of mechanical moving parts.
- Sight glass and electronic LEDs can be checked on the same side where is more comfortable to do inspections.
- Well consolidated steel with fused glass technology with absence of seals ensures **no leakage** and **good chemical compatibility**.
- Direct sight glass replacement (3/4/6 holes flange connection).
- 24 VAC / 230 VAC power supply options.

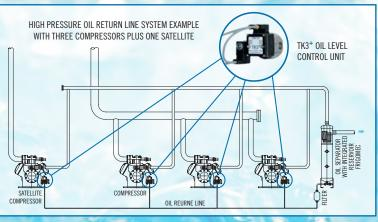
Application Description

The TK3⁺ is designed to control the oil level in the compressor crankcase in order to avoid the compressor to run without oil and so improve its lifetime. TK3⁺ monitors the oil level with the embedded electro-optic sensor and comprises a solenoid valve for oil filling and a relay output contact to give an alarm.



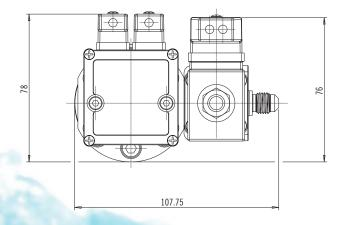


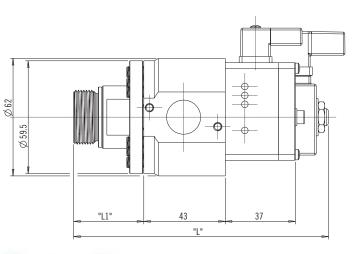
- Easy maintenance of the coil of the valve and of the Electro-Optic sensor that can be easily replaced without emptying or depressurizing the plant.
- 230 VAC /2A alarm relay output suitable for direct connection in the security chain of the system.
- Adapters suitable for various types of compressors.
- Unit conform to directives 2014/30/UE and 2014/35/UE.



SUPPLY VOLTAGE	24 VAC \pm 10% or 230 VAC \pm 10% depending on model
SUPPLY CURRENT	Each TK3 ⁺ requires 30VA (depending on the solenoid valve)
ELECTRICAL Connection	9.4mm Industry Standard Connectors / EN175301-803 Connector or spare wires
OUTPUT SIGNAL	Contact free relay output NO and NC
RELAY OUTPUTS	Up to 230VAC @2A
HOUSING MATERIAL	Nickel plated steel + fused glass PA glass fibre reinforced
ENCLOSURE PROTECTION CLASS	IP 65
MEDIA TEMPERATURE	-40°C÷+85°C
AMBIENT TEMPERATURE	-40°C÷+60°C
MAX WORKING PRESSURE	80 bar (higher pressure limits available on different TK3+ models)
MOPD	60 bar (higher pressure limits available on different TK3+ models)
OIL RETURN LINE	7/16 – 20 UNF male
CABLE TYPE	PVC cable CEI 20-22. Working temp.: -20 \div +70 °C (fixed laying)

Mechanical Dimensions (connectors version)





Note. - Quotes in mm -. L and L1 can vary depending on the adapter (see Adapters Addendum)

L = 134.5L1 = 37

Ordering Codes

ELECTRICAL Connection Power Supply	CABLE GLANDS 1 m	CONNECTORS 3 m	CONNECTORS 6 m
24 V	TK3P-C30AA11-02	TK3P-C30AC13-02	TK3P-C30AC16-02
230 V	TK3P-C30BA11-02	TK3P-C30BC13-02	TK3P-C30BC16-02

Suggested ordering codes include oil strainer element. Adapters must be ordered separately (see page 22-23 for details).



⁸ TK4 (a)120 bar Suitable FOR CO. SYSTEMS Oil Level Regulator with integrated connectivity capabilities



TWO MOUNTING POSSIBILITIES WITH THE SAME PRODUCT (LEFT/RIGHT)

Some advantages of this solution:

- Extremely compact dimensions
- Left/Right mounting possibility with the same TK4
- Reduction of the number of junctions in the circuit with less possibility of having leakages
- Usage of less components (simplified circuit and easier warehouse management)
- Simplified Installation (cost savings in terms of installation time)
- Revolutionary connectivity capabilities.

Main Features

- High reliability ensured by absence of mechanical moving parts.
- Sight glass and electronic LEDs can be checked on the same side where is more comfortable to do inspections.
- Well consolidated steel with fused glass technology with absence of seals ensures no leakage and good chemical compatibility.
- Direct sight glass replacement (3/4/6 holes flange connection).
- 24 VAC / 230 VAC power supply options.

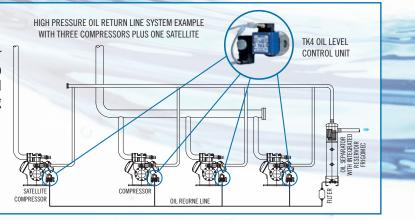
Application Description

The TK4 is designed to control the oil level in the compressor crankcase in order to avoid the compressor to run without oil and so improve its lifetime. TK4 monitors the oil level with the embedded electro-optic sensor and comprises a solenoid valve for oil filling and a relay output contact to give an alarm.



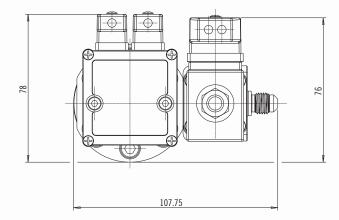


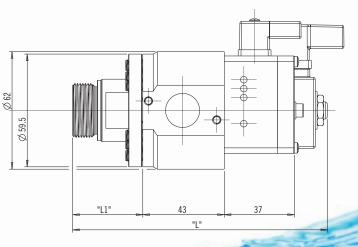
- Easy maintenance of the coil of the valve and of the Electro-Optic sensor that can be easily replaced without emptying or depressurizing the plant.
- 230 VAC /2A alarm relay output suitable for direct connection in the security chain of the system.
- Adapters suitable for various types of compressors.
- Unit conform to directives 2014/30/UE and 2014/35/UE.



SUPPLY VOLTAGE	24 VAC \pm 10% or 230 VAC \pm 10% depending on model
SUPPLY CURRENT	Each TK4 requires 30VA (depending on the solenoid valve)
ELECTRICAL Connection	9.4mm Industry Standard Connectors / EN175301-803 Connector or spare wires
OUTPUT SIGNAL	Contact free relay output NO and NC
RELAY OUTPUTS	Up to 230VAC @2A
HOUSING MATERIAL	Nickel plated steel + fused glass PA glass fibre reinforced
ENCLOSURE PROTECTION CLASS	IP 65
MEDIA TEMPERATURE	-40°C÷+85°C
AMBIENT TEMPERATURE	-40°C÷+60°C
MAX WORKING PRESSURE	120 bar (higher pressure limits available on different TK4 models)
MOPD	100 bar (higher pressure limits available on different TK4 models)
OIL RETURN LINE	7/16 – 20 UNF male
CABLE TYPE	PVC cable CEI 20-22. Working temp.: -20 \div +70 °C (fixed laying)

Mechanical Dimensions (connectors version)





Note. - Quotes in mm -. L and L1 can vary depending on the adapter (see Adapters Addendum)

L = 134.5L1 = 37

QUID

O

I F

Ordering Codes

0.

ELECTRICAL Connection Power Supply	CABLE GLANDS 1 m	CONNECTORS 3 m	CONNECTORS 6 m
24 V	TK4-F30AA11-03	TK4-F30AC13-03	TK4-F30AC16-03
230 V	TK4-F30BA11-03	TK4-F30BC13-03	TK4-F30BC16-03

Program interfaces available. See pag. 8 for details. Suggested ordering codes include oil strainer element. Adapters must be ordered separately (see page 22-23 for details).

0

0



ΕL

0

0

SENSORS

CS

TK3+ @120 bar Oil Level Regulator





TWO MOUNTING POSSIBILITIES WITH THE SAME PRODUCT (LEFT/RIGHT)

Some advantages of this solution:

- Extremely compact dimensions
- Left/Right mounting possibility with the same TK3+
- Reduction of the number of junctions in the circuit with less possibility of having leakages
- Usage of less components (simplified circuit and easier warehouse management)
- Simplified Installation (cost savings in terms of installation time).

Main Features

- High reliability ensured by absence of mechanical moving parts.
- Sight glass and electronic LEDs can be checked on the same side where is more comfortable to do inspections.
- Well consolidated steel with fused glass technology with absence of seals ensures **no leakage** and **good chemical compatibility**.
- Direct sight glass replacement (3/4/6 holes flange connection).
- 24 VAC / 230 VAC power supply options.

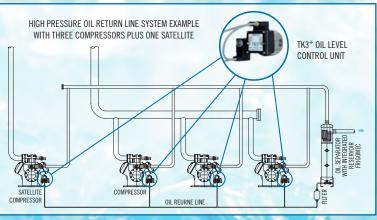
Application Description

The TK3⁺ is designed to control the oil level in the compressor crankcase in order to avoid the compressor to run without oil and so improve its lifetime. TK3⁺ monitors the oil level with the embedded electro-optic sensor and comprises a solenoid valve for oil filling and a relay output contact to give an alarm.



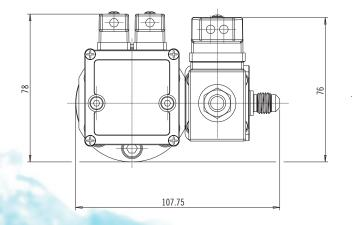


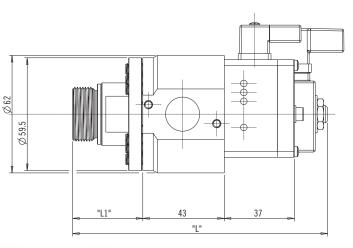
- Easy maintenance of the coil of the valve and of the Electro-Optic sensor that can be easily replaced without emptying or depressurizing the plant.
- 230 VAC /2A alarm relay output suitable for direct connection in the security chain of the system.
- Adapters suitable for various types of compressors.
- Unit conform to directives 2014/30/UE and 2014/35/UE.



SUPPLY VOLTAGE	24 VAC \pm 10% or 230 VAC \pm 10% depending on model
SUPPLY CURRENT	Each TK3 ⁺ requires 30VA (depending on the solenoid valve)
ELECTRICAL Connection	9.4mm Industry Standard Connectors / EN175301-803 Connector or spare wires
OUTPUT SIGNAL	Contact free relay output NO and NC
RELAY OUTPUTS	Up to 230VAC @2A
HOUSING MATERIAL	Nickel plated steel + fused glass PA glass fibre reinforced
ENCLOSURE PROTECTION CLASS	IP 65
MEDIA TEMPERATURE	-40°C÷+85°C
AMBIENT TEMPERATURE	-40°C÷+60°C
MAX WORKING PRESSURE	120 bar (higher pressure limits available on different TK3+ models)
MOPD	100 bar (higher pressure limits available on different TK3+ models)
OIL RETURN LINE	7/16 – 20 UNF male
CABLE TYPE	PVC cable CEI 20-22. Working temp.: -20 \div +70 °C (fixed laying)

Mechanical Dimensions (connectors version)





Note. - Quotes in mm -. L and L1 can vary depending on the adapter (see Adapters Addendum)

L = 134.5L1 = 37

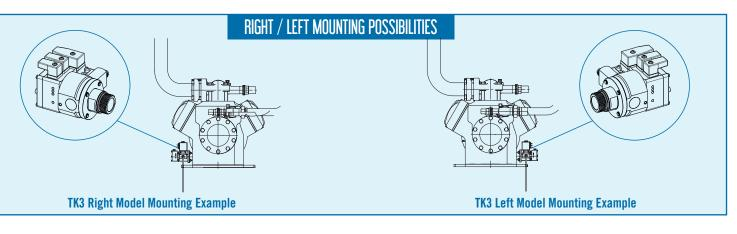
Ordering Codes

ELECTRICAL Connection Power Supply	CABLE GLANDS 1 m	CONNECTORS 3 m	CONNECTORS 6 m
24 V	TK3P-F30AA11-03	TK3P-F30AC13-03	TK3P-F30AC16-03
230 V	TK3P-F30BA11-03	TK3P-F30BC13-03	TK3P-F30BC16-03

Suggested ordering codes include oil strainer element. Adapters must be ordered separately (see page 22-23 for details).



²² Adapters Addendum



MEASURES	ADAPTER	" L1 "
	No adapter (Direct Mounting)	-
	1-1/8" - 18 UNEF	34
	34" NPT	34
	3/4/6 holes (50 MM)	50
	1"GAS	43
	RLK 1" ¾ - 12 UNF	53,4
	M36 X 1,5	45
	3/4/6 holes (22 MM)	22
<u> </u>	RLK 1" ¼ - 12 UNF	41,4

Selection Table (some examples based on compressor brand/model)

COMPRESSOR FAMILY /	MODE	SELECTION	
ARCTIC CIRCLE	CTIC CIRCLE G2; G4; G6		
	4G; 4H; 4J; 4NC; 4NHC-20K; 4PC; 4PHC-15K; 4TC; 4THC-12K; 4VC; 4VHC-10K; 4VNC; 4Z; 6F; 6G; 6H; 6J; 8FC; 8GC; S4; S6;	0 or 3	
BITZER	2CHC-4K; 2DC; 2DHC-3K; 2EC; 2EHC-3K; 2FC; 2FHC-3K; 2GC; 2GHC-2K; 2HC; 2HHC-2K; 2JC; 2JHC-07K; 2KC; 2KHC-05K; 4CC; 4CHC-9K; 4DC; 4DHC-7K; 4EC; 4EHC-6K; 4FC; 4FHC-5K; 4KTC-10K	1	
	ZL; ZM	2	
	HA 4;HA 5; HA6; HG 4; HG 5; HG 6; HG 7; HG 8; HGX4/310-4; HGX4/385-4; HGX4/464-4; HGX4/555-4	0 or 3	
BOCK	HA12; HA22; HA34; HG12 ;HG22; HG34; HGX12P/40-4; HGX12P/50-4; HGX12P/60-4; HGX12P/75-4; HGX22P/110-4; HGX22P/125-4; HGX22P/160-4; HGX22P/190-4; HGX34P/215-4; HGX34P/555-4		
CARRIER	EA; ER;	0 or 3	
	4CC; 6CC; D2; D3; D4; D6.H; D6.S; D9; DM	0 or 3	
COPELAND	ZF; ZS	2	
DODIN	K Series (except the listed for adapter 1); SCC500 B; SCC750 B; SCC1500 B; SCC1900 B; SCC2000 B; SCC2500 B; SCS340 D; SCS351 D; SCS362 D; SCS373 D; SCS385 D; SCS386 D; H Series(except the listed for adapter 1)	0 or 3	
DORIN	H1; K100CC; K100CS; K150CC; K150CS; K180CC; K180CS; K200CC; K230CS; K235CC; K240SB; K400CC; K50CS; K75CC; K75CS; SCC250 B; SCC300 B ; SCC350 B; SCC380 B	1	
FRASCOLD	A; A-SK; B; D; D-SK; F; F-SK; Q-SK; S; S-SK; V; W; Z	0 or 3	
PRESTCOLD	RESTCOLD P2; P3; P4; P6; P8; P9		
L'UNITÉ HERMÉTIQUE	TAG; TAH	1	
MANEUROPE	LT; MT; SM; SZ;	1	

0,8%

Where

TK3 SELECTION	ADAPTER	CODE	
0	No Adapter (Direct mounting)		
1	1-1/8" - 18 UNEF	TKX-A001	
2	34" NPT	TKX-A002	
3	3/4/6 holes flange (also as a spacer 50 mm)	TKX-A003	
4	1" GAS	TKX-A004	
5	Rotalock 1" ¾ - 12 UNF	TKX-A005	
6	M36 x 1,5	TKX-A006	
7	3/4/6 holes flange (also as a spacer 22 mm)	TKX-A0070	
8	Rotalock 1" ¼ - 12 UNF	TKX-A008	
9	Direct injection for 26 bar MOPD model	TKX-ADI2	П
10	Direct injection for other models	TKX-ADI3	



°

Q

0.




LEVEL SWITCHES



Level Control Unit TK1+





Main Features

- The absence of mechanical moving parts ensures High reliability
- 24VAC / 230VAC power supply options
- Easy installation (sight-glass replacement)
- Well consolidated steel with fused glass technology ensures **no leakage** and good chemical compatibility
- Electronic sensor **can be easily replaced** without emptying and/or depressurizing the plant due to the two parts design
- Direct mounting possibility / adapters suitable for various types of compressors
- Customizable delays on request
- Unit conform to directives 2014/30/UE and 2014/35/UE.

Application Description

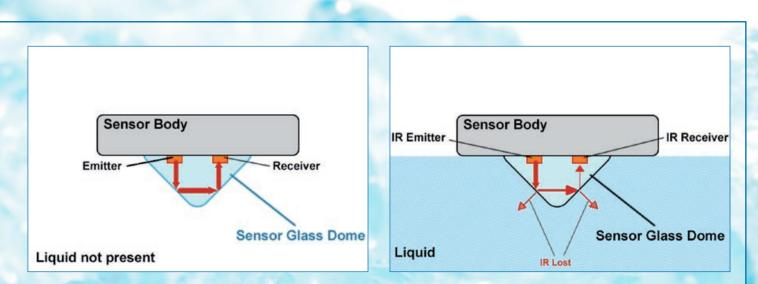
TK1⁺ series is especially designed for use in level monitoring for HVAC&R market.

TK1⁺ can be mounted directly on the crankcase of the compressor, on the oil reservoir, oil separator or liquid receiver.

This product is very reliable and suitable for working in heavy environments.

LEDs integrated in the electronic module allow to verify the liquid status.

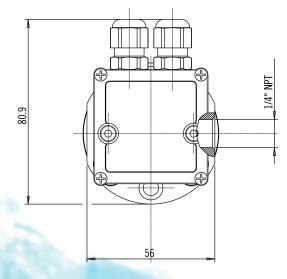
The two parts design allows the fast replacement of the electronic parts without depressurizing the system.

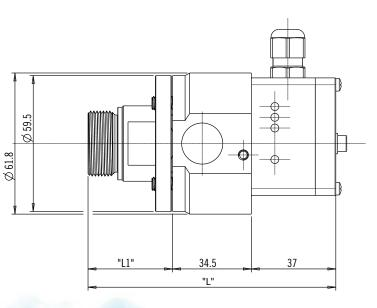


The electronic module of the $TK1^+$ contains an infrared-ray emitter and an optical receiver. In air (liquid not present), all the light emitted is reflected – internally – by the dome and then redirected to the receiver. When the liquid reaches the sensor dome, a big amount of the light emitted is lost in the liquid and the sensor senses its presence.

SUPPLY VOLTAGE	24 VAC \pm 10% or 230VAC \pm 10% depending on model	
SUPPLY CURRENT	Each TK1 Electronic module requires 10VA.	
ELECTRICAL Connection	Cable wiring or connectors with molded cables depending on model	
OUTPUT SIGNAL	Contact free relay output NO and NC	
RELAY OUTPUTS	Up to 230VAC @2A	
HOUSING MATERIAL	Nickel plated steel + fused glass PA glass fibre reinforced	
ENCLOSURE PROTECTION CLASS	IP 65	
MEDIA TEMPERATURE	-40°C÷+85°C	
AMBIENT TEMPERATURE	-40°C÷+60°C	
MAX WORKING PRESSURE	46 bar or 100 bar depending on model	
OIL RETURN LINE	1/4" NPT female connection	
CABLE TYPE	PVC cable CEI 20-22. Working temp.: -20 \div +70 °C (fixed laying)	

Mechanical Dimensions





L=101.5 L1=37

Note. - Quotes in mm -. L and L1 can vary depending on the adapter (see Adapters Addendum)

Ordering Codes

ELECTRICAL Connection Power Supply	CABLE GLANDS 1 m	CABLE GLANDS 3 m
24 V	TK1P-KIT-0150-03	TK1P-KIT-0130-03
230 V	TK1P-KIT-01E0-03	TK1P-KIT-01C0-03



²⁸ Optical Level Control Unit LC-XT / LC-XP



Main Features

- The absence of mechanical moving parts ensures **High reliability**
- Well consolidated steel with fused glass technology ensures **no leakage** and good chemical compatibility
- Electronic sensor **can be easily replaced** without emptying and/or depressurizing the plant due to the two parts design
- No need for calibrations on the field
- Direct mounting onto various types of compressors (M20x1.5 or $1^{"}1/8 18$ UNEF adapter) and tanks (1/2"NPT adapter), etc...
- Customizable delays on request

0000

• Unit conform to directives 2014/30/UE and 2014/35/UE.

Application Description

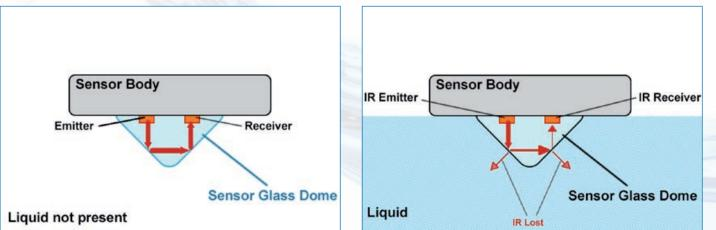
The optical level switch has been designed for use in level monitoring applications for the control of low viscosity liquids.

It comprises an optical sensor and an output switch. It is realized in two parts to let it possible to replace the electronics without the needing of emptying or depressurizing the plant.

The sensor is suitable as minimum or maximum alarm.

Delays can be introduced in order to satisfy particular needing or avoid false alarms.

Operating Principle



The sensor contains an infrared-ray emitter and an optical receiver. In air (liquid not present), all the light emitted is reflected – internally – by the dome and then redirected to the receiver. When the liquid reaches the sensor dome, a big amount of the light emitted is lost in the liquid and the sensor senses its presence.

SUPPLY VOLTAGE (± 10%)	230VAC@50Hz / 115VAC@60Hz / 24 VAC@50/60Hz / 24VDC depending on selected model
ELECTRONIC PROTECTIONS	Transient over voltage protection
ELECTRICAL CONNECTION	EN 175301-803A connector (EX DIN 43650 size A)
OUTPUT SIGNAL	Solid state output Normally Open or Normally Closed in air.
SUPPLY CURRENT	20mA max. during normal operation
OUTPUT MAX. CURRENT	Up to 100 mA
HOUSING MATERIAL	Stainless steel / Nickel plated steel
ENCLOSURE PROTECTION CLASS	IP 65
WORKING TEMPERATURE RANGE	-40°C÷ +125°C
MAX PRESSURE	46 bar (LC-XT model) 120 bar (LC-XP model)
TORQUE TIGHTEN	50 Nm for adapter installation on the system. Hand Screw with strength the sensor to the adapter

Ordering Codes

-

Power supply/	24VAC/DC	24VAC/DC	230VAC	230VAC
Adapters	Normallų Open (In air)	Normally Closed (In air)	Normally Open (In air)	Normally Closed (In air)
1/2 NPT	LC-XT707100001001A00	LC-XT707101001001A00	LC-XT707D00001001A00	LC-XT707D01001001A00
	LC-XP707100001001A00	LC-XP707101001001A00	LC-XP707D00001001A00	LC-XP707D01001001A00
3/4 NPT	LC-XTA07100001001A00	LC-XTA07101001001A00	LC-XTA07D00001001A00	LC-XTA07D01001001A00
	LC-XPA07100001001A00	LC-XPA07101001001A00	LC-XPA07D00001001A00	LC-XPA07D01001001A00
1"NPT	LC-XTB07100001001A00	LC-XTB07101001001A00	LC-XTB07D00001001A00	LC-XTB07D01001001A00
	LC-XPB07100001001A00	LC-XPB07101001001A00	LC-XPB07D00001001A00	LC-XPB07D01001001A00
M20X1,5	LC-XT607100001001A00	LC-XT607101001001A00	LC-XT607D00001001A00	LC-XT607D01001001A00
	LC-XP607100001001A00	LC-XP607101001001A00	LC-XP607D00001001A00	LC-XP607D01001001A00
1" 1/8 UNEF	LC-XT807100001001A00	LC-XT807101001001A00	LC-XT807D00001001A00	LC-XT807D01001001A00
	LC-XP807100001001A00	LC-XP807101001001A00	LC-XP807D00001001A00	LC-XP807D01001001A00
1" 1/4 RLK	LC-XTC07100001001A00	LC-XTC07101001001A00	LC-XTC07D00001001A00	LC-XTC07D01001001A00

Different Activation and Deactivation Delays available on request.

	THREAD	DIMENSIONS B (MM)	Mechanical Dimensions
	1/2 NPT	24	
	3/4 NPT	22	
	1" NPT	27,9	EXAMPLE
	M20 X 1,5	18,1	Note Quotes in mm.
	1 - 1/8" UNEF	19	°0, 0°
	1" 1/4 RLK	30	TELECTRONICS EKLAB
0.45	o	0	·

Optical Level Control Unit LC-CS with integrated connectivity capabilities





Main Features

- The absence of mechanical moving parts ensures **High reliability**
- Well consolidated steel with fused glass technology ensures no leakage and good chemical compatibility
- Electronic sensor **can be easily replaced** without emptying and/or depressurizing the plant due to the two parts design
- No need for calibrations on the field
- **Direct mounting** onto various types of compressors (M20x1.5 or 1"1/8 18 UNEF adapter) and tanks (1/2"NPT adapter), etc...
- Customizable delays on request
- Revolutionary connectivity capabilities
- Unit conform to directives 2014/30/UE and 2014/35/UE.

Application Description

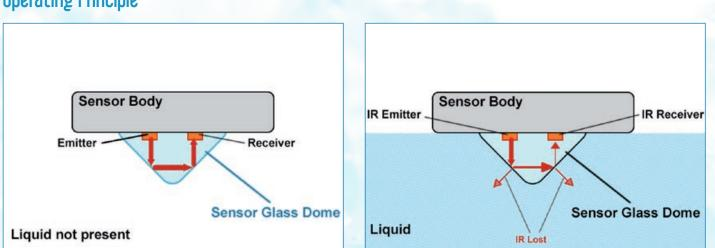
The optical level switch LC-CS has been designed for use in level monitoring applications for the control of low viscosity liquids. It comprises an optical sensor and an output switch. It is realized in two parts to let it possible to replace the electronics without the needing of emptying or depressurizing the plant.

The sensor is suitable as minimum or maximum alarm.

Delays can be introduced in order to satisfy particular needing or avoid false alarms.

Typical customizable functions: Activation Delay, Deactivation delay, others, ...





The sensor contains an infrared-ray emitter and an optical receiver. In air (liquid not present), all the light emitted is reflected – internally – by the dome and then redirected to the receiver. When the liquid reaches the sensor dome, a big amount of the light emitted is lost in the liquid and the sensor senses its presence.

SUPPLY VOLTAGE (± 10%)	230VAC@50Hz / 115VAC@60Hz / 24 VAC@50/60Hz / 24VDC depending on selected model
ELECTRONIC PROTECTIONS	Transient over voltage protection
ELECTRICAL CONNECTION	3 wires cable, 1m length
OUTPUT SIGNAL	Solid state output Normally Open or Normally Closed in air.
SUPPLY CURRENT	20mA max. during normal operation
OUTPUT MAX. CURRENT	Up to 100 mA
HOUSING MATERIAL	Nickel plated steel / PA glass fibre reinforced
ENCLOSURE PROTECTION CLASS	IP 65
WORKING TEMPERATURE RANGE	-40°C÷ +85°C
MAX PRESSURE	46 bar (for higher pressures, please contact the supplier)
TORQUE TIGHTEN	50 Nm for adapter installation on the system. Hand Screw with strength the sensor to the adapter


Ordering Codes

Power supplų/ Adapters	24VAC/DC Normally Open (In air)	24VAC/DC Normally Closed (In air)	230VAC Normally Open (In air)	230VAC Normallų Closed (In air)
1/2 NPT	LC-CS7071000101A	LC-CS7071010101A	LC-CS707D000101A	LC-CS707D010101A
3/4 NPT	LC-CSA071000101A	LC-CSA071010101A	LC-CSA07D000101A	LC-CSA07D000101A
1"NPT	LC-CSB071000101A	LC-CSB071010101A	LC-CSB07D000101A	LC-CSB07D010101A
M20X1,5	LC-CS6071000101A	LC-CS6071010101A	LC-CS607D000101A	LC-CS607D010101A
1" 1/8 UNEF	LC-CS8071000101A	LC-CS8071010101A	LC-CS807D000101A	LC-CS807D010101A
1" 1/4 RLK	LC-CSC071000101A	LC-CSC071010101A	LC-CSC07D000101A	LC-CSC07D010101A

Program interfaces available. See pag. 8 for details.

	THREAD	DIMENSIONS B (MM)
<u>e</u>	1/2 NPT	24
	3/4 NPT	22
	1" NPT	27,9
	M20 X 1,5	18,1
	1 - 1/8" UNEF	19
	1" 1/4 RLK	30

Mechanical Dimensions



Optical Level Control Unit LC-PS



Main Features

- The absence of mechanical moving parts ensures **High reliability**
- Well consolidated steel with fused glass technology ensures no leakage and good chemical compatibility
- Electronic sensor **can be easily replaced** without emptying and/or depressurizing the plant due to the two parts design
- No need for calibrations on the field
- **Direct mounting** onto various types of compressors (M20x1.5 or 1"1/8 18 UNEF adapter) and tanks (1/2"NPT adapter), etc...
- Customizable delays on request
- Unit conform to directives 2014/30/UE and 2014/35/UE.

O

0000

Application Description

32

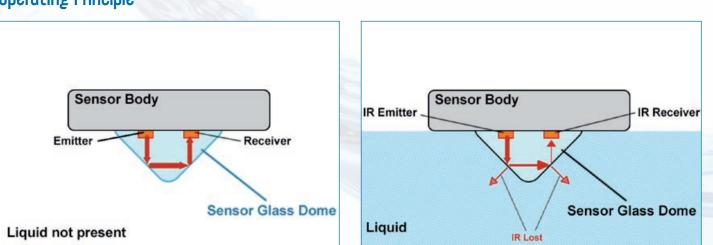
The optical level switch LC-PS has been designed for use in level monitoring applications for the control of low viscosity liquids.

It comprises an optical sensor and an output switch. It is realized in two parts to let it possible to replace the electronics without the needing of emptying or depressurizing the plant.

The sensor is suitable as minimum or maximum alarm.

Delays can be introduced in order to satisfy particular needing or avoid false alarms.






The sensor contains an infrared-ray emitter and an optical receiver. In air (liquid not present), all the light emitted is reflected – internally – by the dome and then redirected to the receiver. When the liquid reaches the sensor dome, a big amount of the light emitted is lost in the liquid and the sensor senses its presence.

SUPPLY VOLTAGE (± 10%)	230VAC@50Hz / 115VAC@60Hz / 24 VAC@50/60Hz / 24VDC depending on selected model
ELECTRONIC PROTECTIONS	Transient over voltage protection
ELECTRICAL CONNECTION	3 wires cable, 1m length
OUTPUT SIGNAL	Solid state output Normally Open or Normally Closed in air.
SUPPLY CURRENT	20mA max. during normal operation
OUTPUT MAX. CURRENT	Up to 100 mA
HOUSING MATERIAL	Nickel plated steel / PA glass fibre reinforced
ENCLOSURE PROTECTION CLASS	IP 65
WORKING TEMPERATURE RANGE	-40°C÷ +85°C
MAX PRESSURE	46 bar (for higher pressures, please contact the supplier)
TORQUE TIGHTEN	50 Nm for adapter installation on the system. Hand Screw with strength the sensor to the adapter

Ordering Codes

Power supply/ Adapters	24VAC/DC Normally Open (In air)	24VAC/DC Normally Closed (In air)	230VAC Normally Open (In air)	230VAC Normallų Closed (In air)
1/2 NPT	LC-PS7071000101A	LC-PS7071010101A	LC-PS707D000101A	LC-PS707D010101A
3/4 NPT	LC-PSA071000101A	LC-PSA071010101A	LC-PSA07D000101A	LC-PSA07D000101A
1"NPT	LC-PSB071000101A	LC-PSB071010101A	LC-PSB07D000101A	LC-PSB07D010101A
M20X1,5	LC-PS6071000101A	LC-PS6071010101A	LC-PS607D000101A	LC-PS607D010101A
1" 1/8 UNEF	LC-PS8071000101A	LC-PS8071010101A	LC-PS807D000101A	LC-PS807D010101A
1" 1/4 RLK	LC-PSC071000101A	LC-PSC071010101A	LC-PSC07D000101A	LC-PSC07D010101A





³⁴ Optical Level Control Unit ROTALOCK RLKO2



Some advantages of this solution:

- The absence of mechanical moving parts ensures High reliability
- Well consolidated steel with fused glass technology ensures **no leakage** and good chemical compatibility
- Electronic sensor can be easily replaced without emptying and/or depressurizing the plant due to the two parts design
- Extended working temperature range
- No need for calibrations on the field
- Rotalock 1" 3/4 12 UNF and Rotalock 2" 1/4 12 UNF available
- Unit conform to directives 2014/30/UE and 2014/35/UE.

Application Description

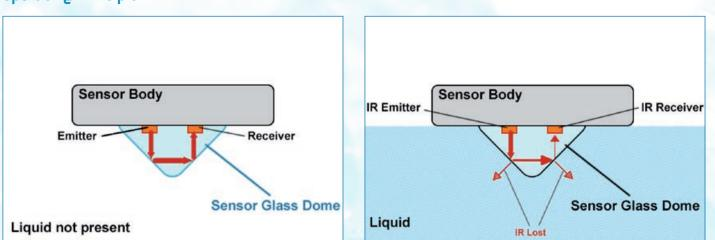
The optical level switch has been designed for use in level monitoring applications for the control of low viscosity liquids.

It comprises an optical sensor and an output switch. It is realized in two parts to let it possible replacing the electronics without the needing of emptying or depressurizing the plant.

The sensor is suitable as minimum or maximum alarm.

Delays can be introduced in order to satisfy particular needing or avoid false alarms.

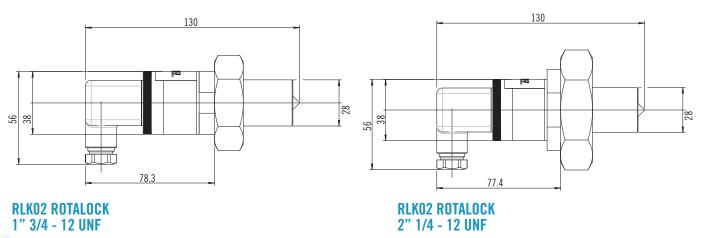
Operating Principle



The sensor contains an infrared-ray emitter and an optical receiver. In air (liquid not present), all the light emitted is reflected – internally – by the dome and then redirected to the receiver. When the liquid reaches the sensor dome, a big amount of the light emitted is lost in the liquid and the sensor senses its presence.

SUPPLY VOLTAGE (± 10%)	230VAC@50Hz / 115VAC@60Hz / 24 VAC@50/60Hz / 24VDC depending on selected model
ELECTRONIC PROTECTIONS	Transient over voltage protection
ELECTRICAL CONNECTION	EN 175301-803A connector (EX DIN 43650 size A)
OUTPUT SIGNAL	Solid state output Normally Open or Normally Closed in air.
SUPPLY CURRENT	20mA max. during normal operation
OUTPUT MAX. CURRENT	Up to 100 mA
HOUSING MATERIAL	Nickel plated steel
ENCLOSURE PROTECTION CLASS	IP 65
WORKING TEMPERATURE RANGE	-40°C÷ +125°C
MAX PRESSURE	46 bar (for higher pressures, please contact the supplier)
TORQUE TIGHTEN	50 Nm for adapter installation on the system. Hand Screw with strength the sensor to the adapter

Mechanical Dimensions



Note. - Quotes in mm.

Ordering Codes

	Power supply/ Adapters	24VAC/DC Normally Open (In air)	24VAC/DC Normally Closed (In air)	230VAC Normally Open (In air)	230VAC Normally Closed (In air)
1	1" - 3/4 ROTALOCK	RLK02007100001001A00	RLK02007101001001A00	RLK02007D00001001A00	RLK02007D01001001A00
	2" - 1/4 ROTALOCK	RLK02107100001001A00	RLK02107101001001A00	RLK02107D00001001A00	RLK02107D01001001A00





SENSORS



³⁸ K25 Level Switch for High Pressure environments with 4÷20 mA analog temperature output up to 150 bar





Application Description

The optical level switch has been designed for use in level monitoring applications for the control of oil or liquid CO_2 for transcritical or subcritical applications.

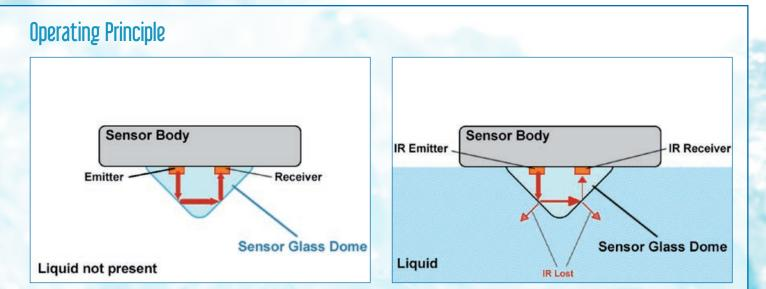
The switch has no moving parts, thus it is particularly suited for monitoring critical media where high reliability is needed.

The sensor provides two outputs:

 \bullet the first one – digital – indicates if the liquid is present or absent,

 \bullet the second one - analogical - is proportional to the temperature read.

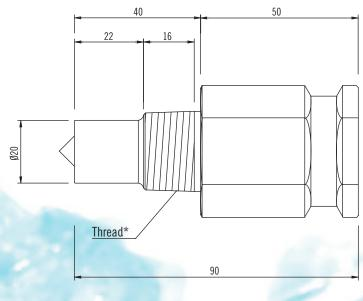
It combines the Level Detection and the Temperature Management with the high pressure resistance up to 150 Bar.



The sensor contains an infrared-ray emitter and an optical receiver. In air (liquid not present), all the light emitted is reflected – internally – by the dome and then redirected to the receiver. When the liquid reaches the sensor dome, a big amount of the light emitted is lost in the liquid and the sensor senses its presence.

OPERATION MODE	Detect liquid presence with contact
REPEATABILITY	± 2 mm.
BODY MATERIALS	Nickel plated steel
SENSIBLE DOME	Glass
ELECTRONIC PROTECTIONS	Transient over voltage, reverse polarity
MAX. TEMPERATURE RANGE	From –40°C up to +125°C
STORAGE TEMPERATURE	From –40°C up to +125°C
SUPPLY VOLTAGE	$24 \text{ VDC} \pm 10\%$
SUPPLY CURRENT (LEVEL SECTION)	20mA max.
OUTPUT TYPE	NPN
DC OUTPUT LOAD CURRENT	up to 50 mA max
OUTPUT MODE	Output Normally Open or Closed in air
TEMPERATURE OUTPUT	Analogical from 4 to 20 mA
DELAY TIMES	Customizables depending on application needings
MAX PRESSURE	up to 150 bar

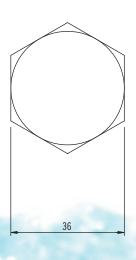
Mechanical Dimensions





Ordering Codes

SENSOR	CODE
3/4" NPT - Normally open in air	32517308304002003150
3/4" NPT - Normally Closed in air	32517308305002003150





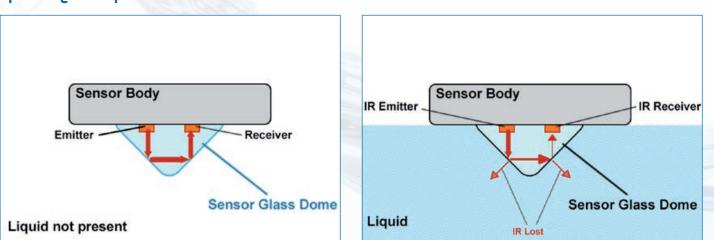
EX Electro-Optic Level Switch CE 0948 II 1 G Ex ia IIC T6...T4 Ga



Safety notes

The sensor has been designed and manufactured to achieve the **ia** intrinsically safety, and to work in potential explosive environment – **IIC Group**. Regarding the temperature class of the instrument, please look at the table on next page of this document for more details.



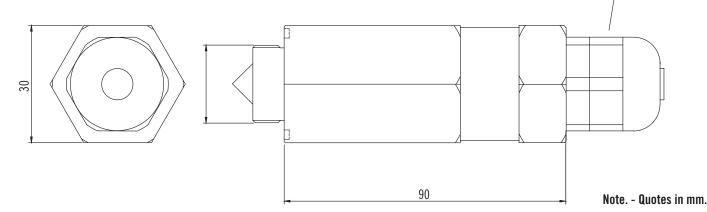


The sensor contains an infrared-ray emitter and an optical receiver. In air (liquid not present), all the light emitted is reflected – internally – by the dome and then redirected to the receiver. When the liquid reaches the sensor dome, a big amount of the light emitted is lost in the liquid and the sensor senses its presence.

0

0089

Mechanical Dimensions



Case features

Body materials: Dome materials: Available Body threads: Stainless Steel AISI 303, 304, 316L Glass from 3/8" up to 3/4" GAS cylindrical; from 3/8" up to 3/4" GAS conic; from 3/8" up to 3/4" NPT; from 5/8"-24 up to 1" 1/8-18 UNEF; from M18 up to M30 ISO metric.

POWER SUPPLY	9 ÷ 28 Vdc
STORAGE TEMPERATURE	-20°C ÷ 60°C
OUTPUT TYPE	Open collector
MAX. OUTPUT NPN O.C. SINK CURRENT	40 mA
CABLE CAPACITANCE	140 pF/m
CABLE INDUCTANCE	1,25 μH/m
CABLE RESISTANCE	39 mΩ/m

Safety Parameters

 $\begin{array}{l} \text{Ui}=30\text{VDC}\\ \text{Ii}=160\text{mA}\\ \text{Pi}=1,2\text{W} \end{array}$

Ingress Protection Code: In front IP68, 20 bar 30min

TEMPERATURE CLASS Max surface temperature (TX)	MAX WORKING TEMPERATURE RANGE At liquid detecting point (°C)	AMBIENT TEMPERATURE RANGE (°C)
Т6	-20 ÷ +60	-20 ÷ +60
T5	-20 ÷ +80	-20 ÷ +60
T4	-20 ÷ +100	-20 ÷ +60

O

Ordering Codes (T6 code examples with Stainless steel AISI 304 housing)

0

0

MOUNTING THREAD	TEMP. CLASS	OUTPUT MODE	CODE NUMBER
3/4" NPT	T6	Normally Open in air	51244001001400
1/2" NPT	T6	Normally Open in air	51249001001400
1" 1/8 -18 UNEF	T6	Normally Open in air	5124B001001400
3/4" NPT	Т6	Normally Closed in air	51254001001400
1/2" NPT	T6	Normally Closed in air	51259001001400
1" 1/8 -18 UNEF	Т6	Normally Closed in air	5125B001001400

NOTE. An appropriate intrinsically safe interface must be used and installed in strict accordance with sensor's technical documentation.



Ö

⁴² K11 Level Switch

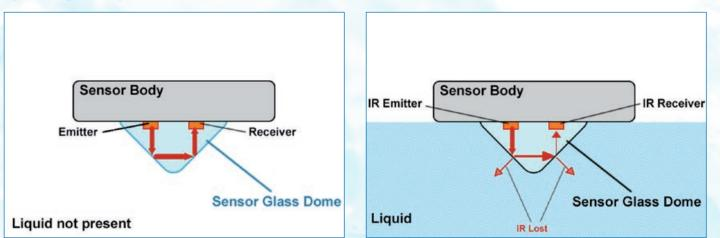


Application Description

K11 level switches are suitable for high pressure applications like pressurized vessels, HVAC and refrigeration, motors etc. They have bodies made of stainless steel and sensor dome made of glass. They are economical, dependable, and compact in size with overall dimensions of 59 x 27 mm and have no moving parts. These level switches use infrared technology for their operation. They have an operating temperature range of -40° C to 125° C. There is a programmable timer inside these K11 level switches that allows a delay time to be set for delaying the output switching. The output modes are closed in presence of liquids and open in air or vice versa. The AC / DC output current is up to 100mA depending on model

The AC / DC output current is up to 100mA depending on model. These level switches can integrate electronic protections against transient over voltage, and reverse polarity (for DC models). They can withstand maximum pressure of 60 bar.

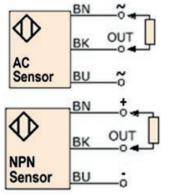
Operating Principle



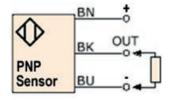
The sensor contains an infrared-ray emitter and an optical receiver. In air (liquid not present), all the light emitted is reflected – internally – by the dome and then redirected to the receiver. When the liquid reaches the sensor dome, a big amount of the light emitted is lost in the liquid and the sensor senses its presence.

OPERATION MODE	Detect liquid presence with contact
REPEATABILITY	± 2 mm.
BODY MATERIALS	Stainless steel or Nickel plated steel
SENSIBLE DOME	Glass
ELECTRONIC PROTECTIONS	Transient over voltage, reverse polarity (for DC models)
MAX. TEMPERATURE RANGE	From –40°C up to +125°C
STORAGE TEMPERATURE	From –40°C up to +125°C
SUPPLY VOLTAGE	$10-28$ VDC or 24 VAC \pm 10% 50 or 60 Hz
OUTPUT TYPE	AC output or NPN, NPN open collector, PNP for DC model
AC/DC OUTPUT CURRENT	Up to 100 mA Max (depending on temperature range)
OUTPUT MODE	Output Normally Open or Closed in the air
DELAY TIMES	Customizable depending on application needings
MAX PRESSURE	Up to 60 bar (burst 120 bar)
TORQUE TIGHTEN	15 Ntm

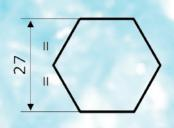
Electrical Connection



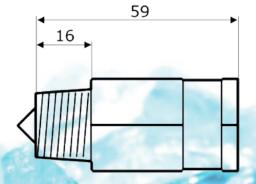
BN:BROWN BK: BLACK BU: BLUE



Mechanical Dimensions



Note. - Quotes in mm.







C

00 \$

Ø

Via Emilia Ovest, 1179 - 41123 Modena - Italy Tel. +39 059 375498 - Fax +39 059 376294 info@teklab.eu - www.teklab.eu - www.inrefrigeration.com

MADE IN ITALY

Q